
ATIPXpress



PAL Release Notes

Version 1.0



AX 11.7.1 PAL Release Notes

Notice of Rights

Copyright © 2024, AINS, LLC d/b/a OPEXUS. All rights reserved. No part of this publication may be reproduced, transmitted, transcribed, stored in a retrieval system, or translated into any language, in any form or by any means, electronic, mechanical, photocopying, recording, or otherwise, without prior written permission of the publisher: AINS, LLC. For information on obtaining permission for reprints and excerpts, contact info@opexustech.com.

Additionally, all copyrights, confidential information, patents, design rights and all other intellectual property rights of whatsoever nature contained herein are, and shall remain, the sole and exclusive property of the publisher.

Notice of Liability

The information in this publication is believed to be accurate and reliable. However, the information is distributed by the publisher (AINS, LLC.) on an "As Is" basis without warranty for its use, or for any infringements of patents or other rights of third parties resulting from its use.

While every precaution has been taken in the preparation of this publication, neither the author (or authors) nor the publisher will have any liability to any person or entity with respect to any loss or damage caused or alleged to be caused, directly or indirectly, by the information contained in this publication or by the computer software and hardware products described in it.

Notice of Trademarks

The publisher's company name, company logo, company patents, and company proprietary products are trademarks or registered trademarks of the publisher: AINS, LLC. All other trademarks or registered trademarks are the property of their respective owners.

Non-Disclosure Statement

This document's contents are confidential and proprietary to AINS, LLC. This document cannot be released publicly or outside the purchasing agency without prior written permission from AINS, LLC.

Images in this manual are used as examples and may contain data and versioning that may not be consistent with your version of the application or information in your environment.

Additional Notice

Information in this documentation is subject to change without notice and does not represent a commitment on the part of AINS, LLC.

Notwithstanding any of the foregoing, if this document was produced as a Deliverable or other work for hire under a contract on behalf of a U.S. Government end user, the terms and conditions of that contract shall apply in the event of a conflict



Contents

1	Rel	lease Overview	4
		ading Room Intake Recommendations	
3	PA	L Administration Updates	6
	3.1	PAL Custom Field Functionality Enhancements	6
	3.2	PAL User Action Log	6
	3.3	PAL SAML Configuration	6
	3.4	PAL Config MFA Using PIV	8
4	Bu	g Fixes	9



1 Release Overview

Welcome to ATIPXpress PAL v11.7.1, our spring release for 2024. Several exciting enhancements have arrived for PAL, including:

- A revised Recommended Documents interface during request intake
- Enhanced abilities for PAL Custom Fields
- Increased usability for the PAL User Action Log
- Migrated PAL SAML Configuration tools into PAL Configuration
- Enabled PIV for MFA for PAL Configuration login

We've also issued several bug fixes in this latest release, including fixes for customer-reported issues around request processing, application administration, document management, and reports.

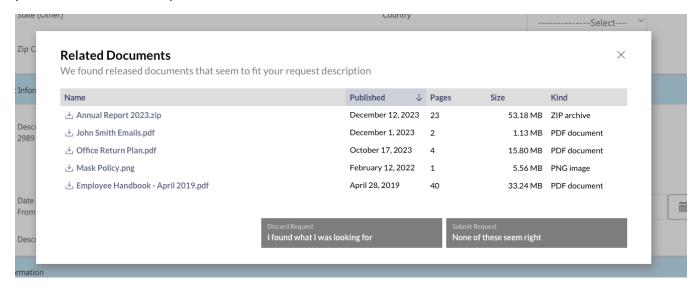


2 Reading Room Intake Recommendations

ID# 60108, 60109

We've made some improvements to our Related Documents feature in the PAL Reading Room. This feature is designed to show a requester any existing materials that match to their request description before they submit their request. This feature is intended to reduce the volume of incoming requests by leveraging the content you already have in your reading room.

On the *Related Documents* screen, users are presented with a list of matching documents to download and review, and must respond to a prompt asking whether they would like to proceed with their request or discard it.



Actions taken on the Related Documents screen, including which documents were downloaded, and whether they discarded or proceeded with their Request, are included in the User Action Log.

To enhance the effectiveness of this feature, we've now enabled it by default. However, you can easily switch this feature off if desired.



3 PAL Administration Updates

3.1 PAL Custom Field Functionality Enhancements

ID# 63468

We've enhanced the functionality of PAL custom fields, including both the ability to attach files directly to these fields, and increasing the character limit on these fields to 2000 characters.

3.2 PAL User Action Log

ID# 63109

In addition to capturing User Actions regarding PAL Reading Room suggested documents, we've also updated the User Action Log interface for enhanced clarity. Changes include:

- Changed the title of "Requester Login Date Range" to simply "Date Range"
- Changed the "For the Year" label to "For the Calendar Year"
- Remove the note at the bottom of the screen.
- "Year to date" changed to "From Year to Current Date"

3.3 PAL SAML Configuration

ID# 52690, 52091, 59658

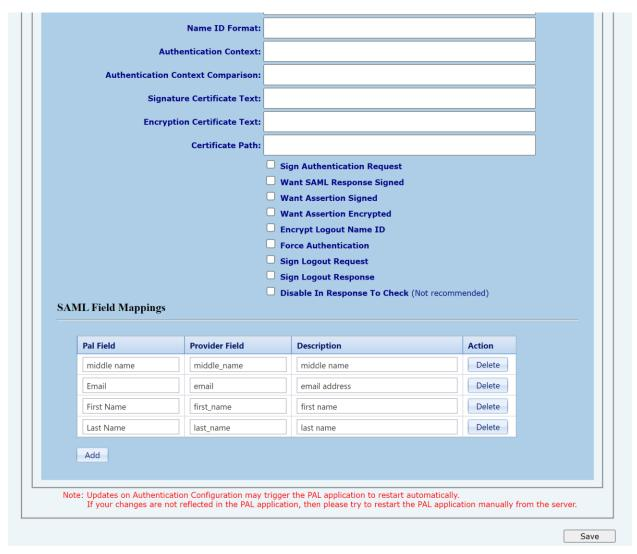
We've added a SAML SSO option to the Authentication Configuration page within PAL Configuration, allowing administrators to enable SAML SSO directly from PAL Configuration. Simply select the **SAML SOO** radio button under Authentication Options to show the configuration fields:



User Interface Updates



This screen contains all fields previously found in the separate SAML Configuration application, including the SAML Field Mapping configuration:



Note that to configure the SAML SSO from PAL Configuration, the PAL configuration application must have permission to the PAL application folder with full control. If this is not



applicable, the legacy PAL SAML Configuration tool is still available to configure SAML SSO for PAL.

Additionally, a query string is no longer required in the assertion URL for IAL2 Proof of Identity. Existing configurations will not be impacted by this change.

3.4 PAL Config MFA Using PIV

ID# 70107

For organizations using Forms authentication to access PAL Configuration, we now offer multifactor authentication using a PIV card. MFA via PIV works by validating the subject of the user's certificate against a pre-configured value.

You can enable PIV based authentication from the *Security Configuration* screen (**Administration > Security Configuration**). Under the *MFA Type for PAL Admin Login* dropdown, select **PIV**:



To link each user to the PIV, we added a new *Certificate Subject* field to the *Edit User* screen called. Use this field to populate PIV Subject values for your users. This field is only available if the application is configured to use Forms authentication.

Note: PIV based MFA is only supported for Windows Server 2016, but we're continuing to test in additional configurations to expand availability of this feature.



4 Bug Fixes

We've corrected numerous bugs and issues in v11.7.1, as outlined in the following sections.

ID	Description
62721	Folders with titles that contain a colon cannot be opened in the PAL Reading Room; users can no longer create or edit a Folder Name to include a colon.
34587	Fixed a PAL bug that caused issues when using the browser's back button to return to the PAL Home Page.
24761	Fixed an where requests submitted via PAL without being associated with an email address caused issues when attempting to edit that requester's profile.
55910	Resolved an issue where files with apostrophes in the filename could not be uploaded to PAL.
59508	Fixed a bug where PAL header images were allowed to be sized beyond the boundaries of the header, inadvertently cutting off the image.
65579	Fixed an error in new user registration where, when attempting to set the PAL user password, a pop up appeared reading "If this username exists, we have sent you a password reset email" rather than saving the new password. The pop up no longer appears, and new users can successfully register in PAL.

